# Hate Crime Offences - Trend Analysis Data Refreshed: 13/03/2023 05:21 PM

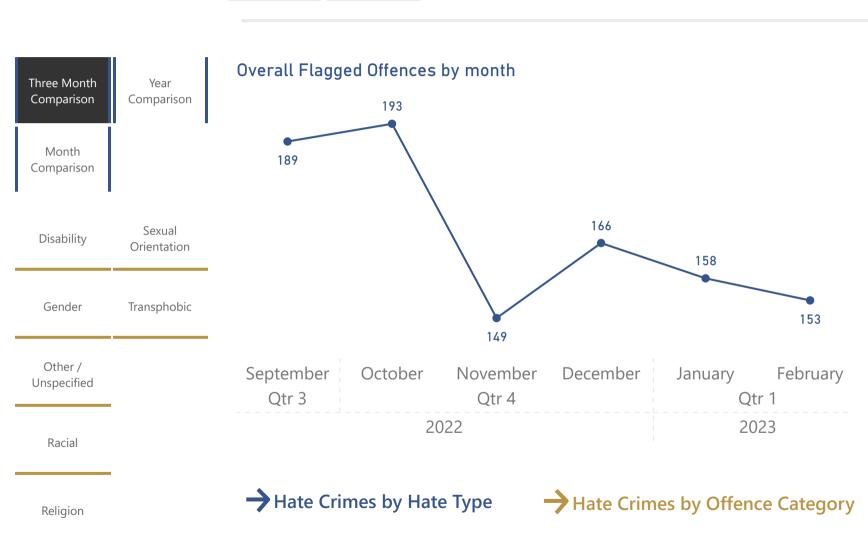
1008
Total Offences

**512** Total Offenders

832
Total Victims









Friday	Monday	Tuesday
170		
Saturday		
	147	136
	Wednesday	Sunday
157	Wednesday	
157 Thursday	Wednesday	
	Wednesday	
	Wednesday	

1008 **Total Offences**  512 **Total Offenders**  832 **Total Victims** 



01/09/2022 28/02/2023



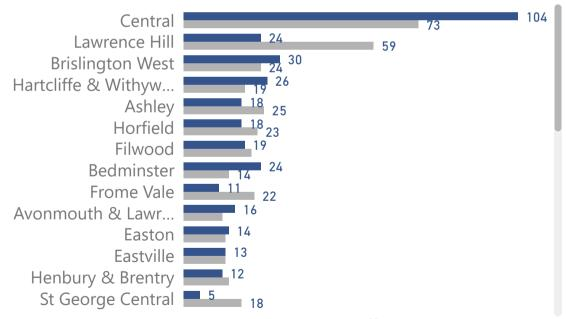
Orientation

Postcode Heatmap



#### Offences by Location

● Last Three Months (December 22- February ... ● Previous Three Months (S...



**Total Offences** 

247 **Total Repeat Offe...**  152 **Total Offenders** 

179 **Total Repeat Victims** 



01/09/2022 28/02/2023



Other / Unspecified

Gender

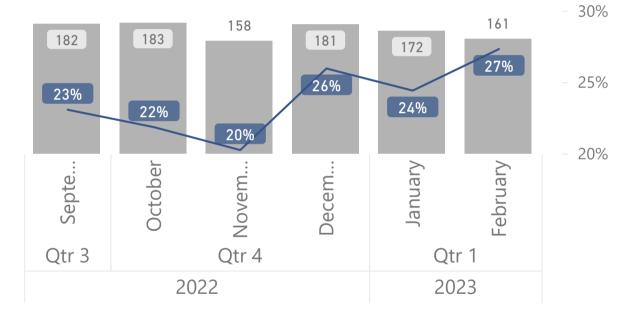
Racial

Religion

Sexual Orientation



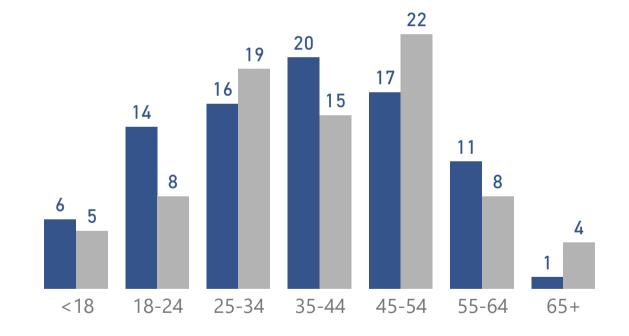
● Total Offences ● Percentage % Repeat Offences- Victim Perspective





### Repeat Demographics - Victims by Age Group

• Last Three Months (December 22- Februar... • Previous Three Months ...





**Repeat Victims Ethnicity Analysis** 



01/09/2022 28/02/2023

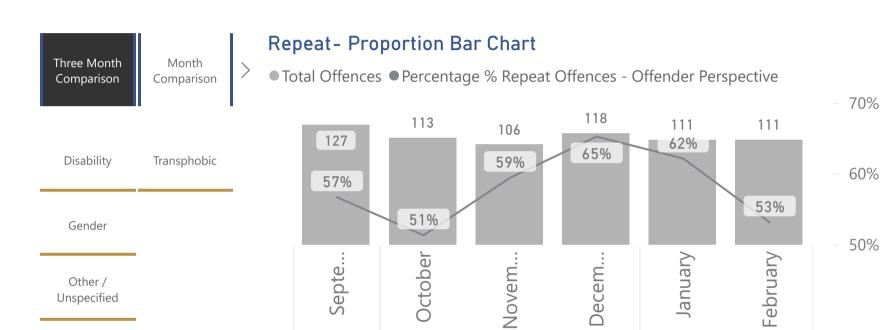
Data Refreshed: 13/03/2023 05:21 PM

Racial

Religion

Sexual Orientation

Qtr 3



Qtr 4

2022



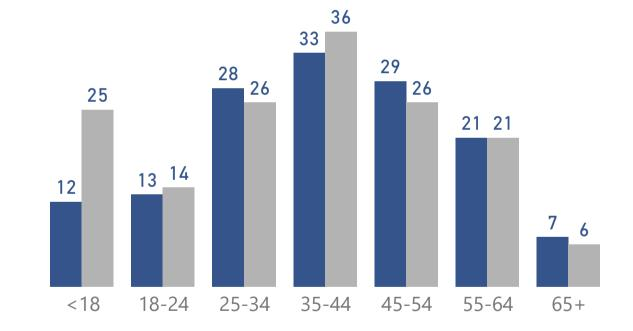
Qtr 1

2023

**Return to Repeat Trend** 

### Repeat Demographics - Offenders by Age Group

• Last Three Months (December 22- Febru... • Previous Three Months (...



**Repeat Offenders Ethnicity Analysis** 

# Hate Crime Offences - Outcomes Analysis

Data Refreshed: 13/03/2023 05:21 PM

**4515 Total Offences** 

**2001** Total Offenders

3306
Total Victims





#### **Positive Outcome**



Caution Summonsed or requisition

Charged Suspect Difficulties

Community Victim declines resolution an... or unable to ...

Evidential Difficulties

New- Under Investigation

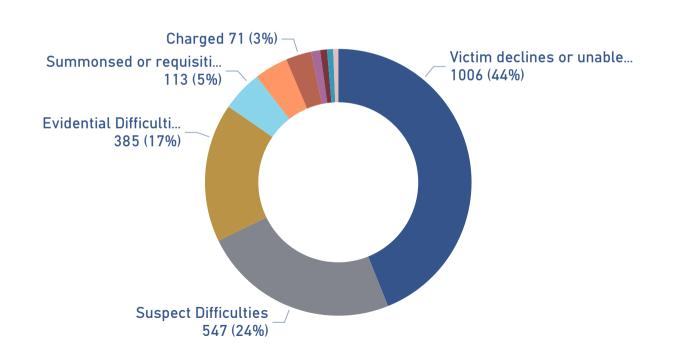
Not in Public Interest

Other

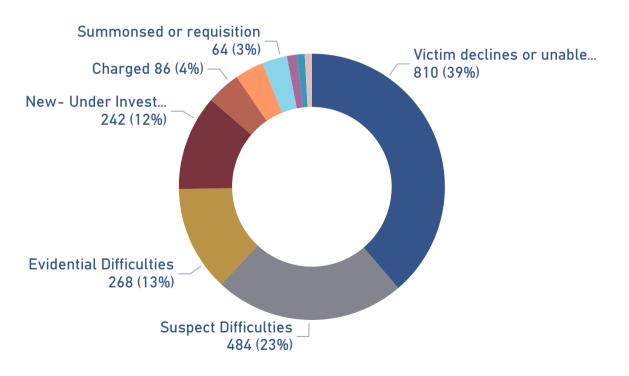
# **Rolling 12 months Police Outcomes Analysis**

In the last 12 months, 10% of hate crime offences resulted in a positive outcome, compared to 11% in the previous 12-month period

Previous 12 months (March 2021 - February 2022)



#### Last 12 months (March 2022 - February 2023)



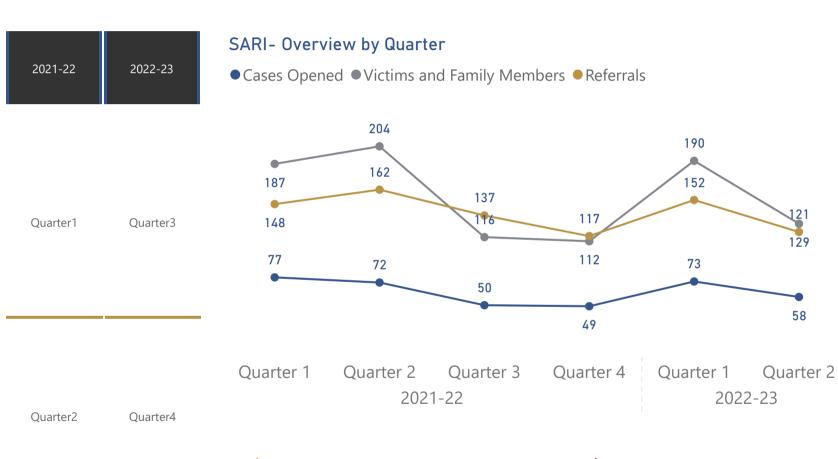
## BHCDS - Analysis by Quarter

Data Refreshed: 13/03/2023 05:21 PM

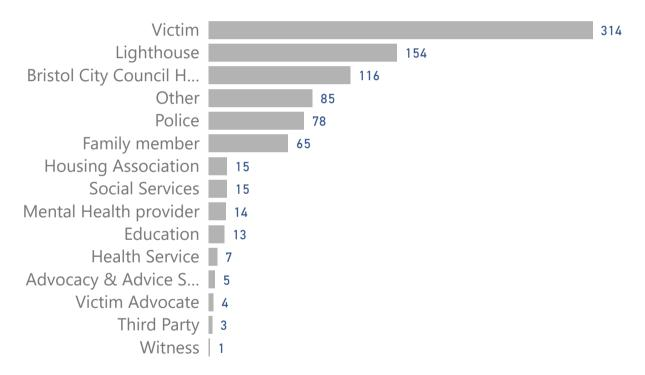
379 **Cases Opened** 



01/09/2022 28/02/2023



#### SARI- Referrals by Source





**Incidents by Offence Category** 





**Referrals by Quarter** 



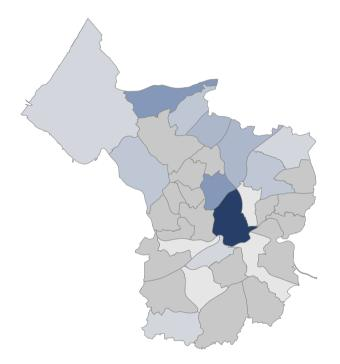
# **BHCDS Cases - Location Analysis**

Data Refreshed: 13/03/2023 05:21 PM



01/09/2022 28/02/2023

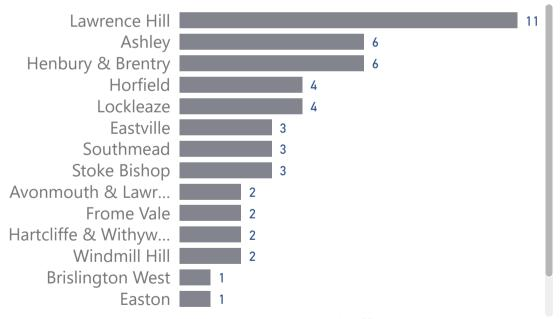
Three Month Comparison Comparison





#### Offences by Location

**2022** 



**Total Offences**